PC6A Intelligent Power Supply COMBO

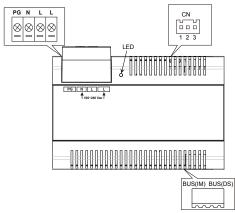
1. Introduction:

The PC6A is an intelligent power supply unit, which is designed for 2-wire system to supply power for door station, video monitor and other interfaces. Works either as a normal power supply or auxiliary power supply

The features:

- Universal AC input/full range
- Multi protection: short circuit, overload, over voltage
- Support up to 4~8 monitors (depends on models)
- DIN rail mounting

2. Terminals Description:



PG: Earth ground

N: AC input L: AC input

LED: Red light power indicator **CN:** Bus control terminal

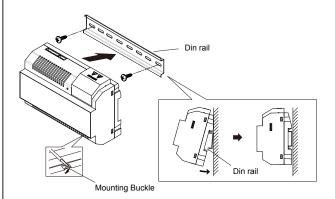
BUS(IM): Video monitor connection terminal **BUS(DS):** Door station connection terminal

3. Mounting:

Step1: Mount the din rail on the wall

Step 2: Pull down the mounting buckle, then hang

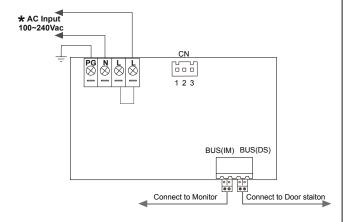
the unit on the rail



4. Wiring:

Open the AC cover- squeeze the bottom of the cover and pull it open. Connect the AC cable and replace the cover





Note:

- 1. The AC cable is not supplied in the package. Connect 1mm power flex cable
- 2. Keep pin1&2 short circuited (default) to use it a normal power supply. To use as an auxiliary power supply, remove pin with short circuite

5. Specifications:

Input Voltage:
Input Frequency:
Output Voltage:
Rated Output Current:
Working Temperature:
SW Port Input Voltage:
D100~240Vac
D1000~240Vac
D10000~240Vac
D10000~240Vac
D10000~240Vac
D10000~240Vac
D10000~240Vac
D10000~24

6. Warning:

- The unit can only be used for 2-wire series door entry systems
- Do not connect the unit to any power source outside the input voltage range stated above
- Do not dismantle or alter the unit
- The unit must be installed and wired by a qualified technician
- Keep the unit away from water. Danger of fire or electric shock